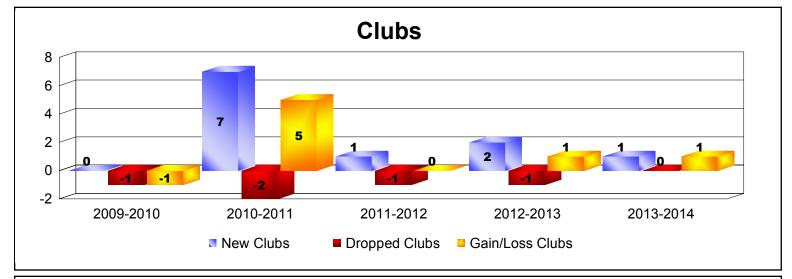
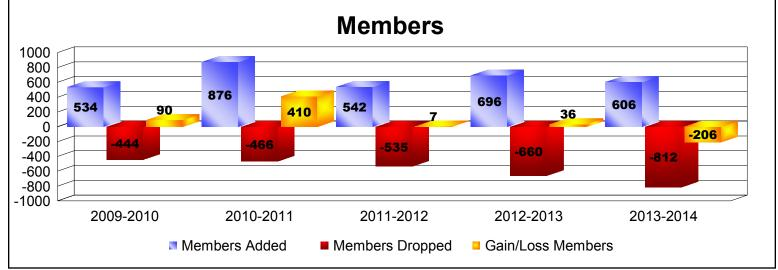
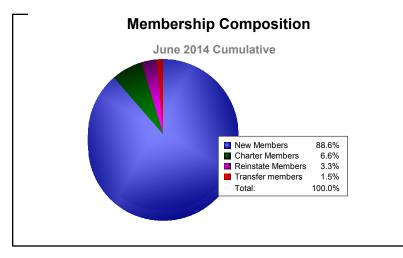
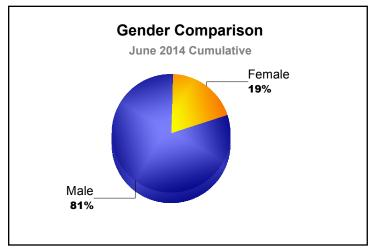
District 300C3 As of June 2014 Cumulative

Year	New Clubs	Dropped Clubs	Gain/ Loss Clubs	New Members	Charter Members	Reinstate Members	Transfer Members	Total Member Added	Total Members Dropped	Gain/ Loss Members
2009-2010	0	-1	-1	489	8	29	8	534	-444	90
2010-2011	7	-2	5	562	275	24	15	876	-466	410
2011-2012	1	-1	0	475	30	29	8	542	-535	7
2012-2013	2	-1	1	604	59	22	11	696	-660	36
2013-2014	1	0	1	537	40	20	9	606	-812	-206
Average	2	-1	1	533	82	25	10	651	-583	67









MBR0065 Page 1 of 1 9/2/2014 12:30:09PM